




# RAISE THE STANDARD


# **RAISED PANEL**

Add depth to your garage door with C.H.I.'s raised panel design, available in both short and long panel options. The raised panels start with a recessed edge, but the interior surface of each panel is brought slightly forward, adding just a hint of definition to a classic garage door design.

#### **GARAGE DOOR STYLES**



Short Panel



Long Panel






Long Raised Panel, Model 4216 shown in evergreen with optional cascade window inserts.











8 Piece Sunburst









5 Piece Sunburst



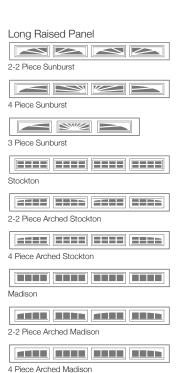
Cascade

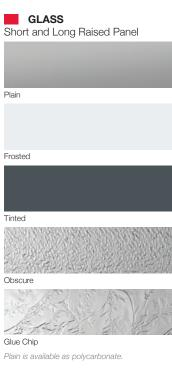
Prairie


Waterton

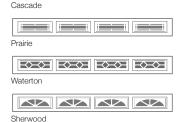
Sherwood

Cathedral











## RAISED PANEL MODEL SELECTION CHART

Select Your Garage Door Model									
	GOOD				BETTER			BEST	
Insulation Type	No Insulation		9/16" Polystyrene	1-3/8" Polystyrene		1-13/16" Polystyrene	1-3/8" Polyurethane	1-7/8" Polyurethane	
R-value	_		R-3.56	R-7.94 R-		R-9.65	R-13.40	R-17.19	
Backing	-		Vinyl	Vinyl		Steel	Steel		
Construction Type	Standard	Heavy Duty	Standard	Standard	Heavy Duty	Medium Duty	Medium Duty	Heavy Duty	
Panel Style / Model Number									
Short Raised Panel	2250	2240	2255	2251	2241	2283	2206	2216	
Long Raised Panel	4250	4240	4255	4251	4241	4283	4206	4216	
Personalize Your Garage Door									
Colors¹ All Models are available in: White Almond Sandstone									
Brown	•	•	•	•	•	•		•	
Bronze	•		•	•		•		•	
Gray	•		•	•		•		•	
Evergreen		•			•	•		•	
Desert Tan	•		•	•		•		•	
Black	•					•		•	
Painted Woodtones <sup>1</sup>	•		•	•					
Accents Woodtones <sup>1</sup>						•		•	
Designer Glass						•	•	•	

<sup>1</sup> Refer to your local C.H.I. Dealer for exact color and woodtones match.





#### **Limited Lifetime Warranty**

Part of owning a C.H.I. garage door is knowing that you can rely on the industry's best warranty. To maintain proper operation, an annual service inspection by a C.H.I. dealer is encouraged.







 $^{\dagger}3$  years for standard or 6 years for medium and heavy duty hardware.



# THE WARRANTY YOU CAN TRUST

C.H.I. Overhead Doors manufactures products that are exceptional in quality and craftsmanship, and built to stand the test of time. Our Limited Lifetime Warranty covers all the essential elements of your door, offering peace of mind and keeping your door in motion.

Learn more at chiohd.com/warranty

Consult with your C.H.I. Dealer for specific warranty coverage as each model varies in coverage.



#### LIFETIME PACKAGE

Extend your lifetime warranty to the entire door with the Lifetime Package. This option provides upgraded hardware and springs and lifetime coverage for as long as you own your home.



#### APPEARANCE PACKAGE

All hardware, including struts and track, is powder coated, creating a complete garage door system with a lasting impression.



## C.H.I. COLOR MATCHING

Our in-house powder coating provides 100's of color options while providing a maintenance free, durable finish.

Powder Coating is not available on all models, refer to your local C.H.I. Dealer for more information.





### WIND LOAD

These garage doors are designed, tested, and built to the most rugged specifications. Available sizes and options will vary between models. Ask your local C.H.I. Dealer about our full line of windload rated doors.

Learn more at chiohd.com/wind-load



C.H.I. DEALERS

# A BETTER BUYING EXPERIENCE

We sell all of our doors exclusively through independent, professional door installers – never a box store.

We partner with the best in the business to uphold the highest standards of quality and integrity. Personalized service, expert product knowledge, and experienced installation professionals are just a few reasons why C.H.I. Overhead Doors trusts only garage door professionals to sell and install our products.

Your Local Garage Door Professional



BodeEquipment.com (800) 797-5699